

Tahoe Traditional Clean-Face LUXURY DIRECT-VENT FIREPLACE







LOGS, LINERS & MORE

The Luxury Clean-Face Tahoe has a ceramic glass view window for exceptional heat transfer and a unique burner that delivers a rich flame pattern. The 9-piece ceramic fiber log set is hand painted for stunning realism with detailed bark, knots, and charring.


The Luxury Fireplace includes a four-piece Ceramic Fiber floor in Rustic Brick. Complete the liner with side and rear panels in Rustic Brick, change the look of your fireplace with the Old World Stone liner, featuring rugged stones; or opt for a more contemporary look with the lustrous black porcelain liner that reflects the flames from multiple angles to add depth.







Rustic Brick



Black Porcelain

Add a decorative front to your new direct-vent luxury fireplace. Choose from two styles in brushed nickel. Your front or frame attaches in seconds. Each fireplace comes with a fireplace barrier screen to prevent contact with the hot glass. Add the available andirons to convey an old-world look.



Beveled Window Frame in Brushed Nickel



Alexandra Doors in Brushed Nickel



Decorative Andirons

The available lighting kit draws attention to the intricate details in the log set and liner – even when no fire is burning. Enhance heat distribution with the optional variable-speed blower. Both the light and blower include dimmer controls.



Optional Variable-Speed Blower



Optional Lighting Kit

LIGHTING THE FIRE

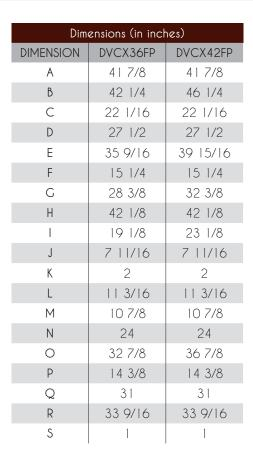
Tahoe Luxury Clean-Face Fireplaces are offered as Millivolt, Intermittent Pilot, and Multi-Function Remote systems.

Millivolt models feature a standing pilot you light at the beginning of the heating season. While the pilot burns a small amount of gas, this system operates without electricity or batteries. The IP and Multi-Function Remote systems save gas by eliminating the standing pilot. A small spark ignites the pilot, which then ignites the burner.

Both Millivolt and IP systems will work with any of our control accessories – from simple wall switches and thermostats to battery remotes to programmable remotes. Multi-function Remote Systems include a sophisticated thermostat remote control that varies flame height and operates the blower and lighting.

While the IP and Multi-Function Remote Systems require electricity for day-to-day operation they include battery-backup so that, like the Millivolt system, they can provide heat during a power outage. Even though blowers and lights require power, heat from the fireplace will circulate by natural convection.





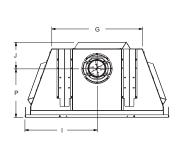
Btus (Max / Min)			
	DVCX36FP	DVCX42FP	
Natural	37,000 / 26,000	40,000 / 27,000	
LP	34,000 / 27,000	36,000 / 29,000	

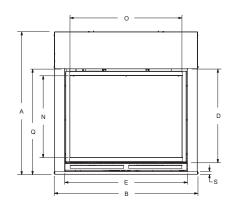
Framing Dimensions (in inches)		
	DVCX36FP	DVCX42FP
Height	42 5/16	42 5/16
Width	42 3/8	46 3/8
Depth	21 1/2	21 1/2

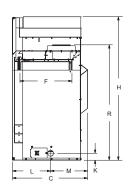
Specifications		
Type of Gas (State on Order)	Natural or LP	
Iron Pipe Size (N.P.T.)	1/2-inch	
Ignition Systems	Millivolt, Intermittent Pilot, or Multifunction Remote	
Venting	5 x 8 inch	

Warranty

10-year limited warranty on combustion chamber, limited lifetime on glass. All other parts carry a three-year limited warranty.







Member of the following industry associations:









This appliance is design-certified to the ANSI standard by:









Empire Comfort Systems Inc. 918 Freeburg Ave. Belleville, IL 62220-2623 info@empirecomfort.com WMH-00973 10/15/15

Empire is committed to continuous product improvement; specifications are subject to change without notice. Dimensions in this brochure are approximate; read and follow the framing dimensions in the owners manual supplied with your Empire product. Flame size, shape, and color will vary from photos. Our mantels feature natural veneers and hand-rubbed finishes – wood grain and color will vary. Adjust light levels and use "natural light" incandescent bulbs to enhance the dramatic look for your wooden mantel.